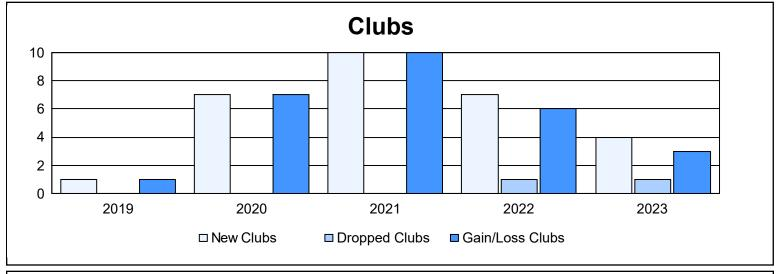
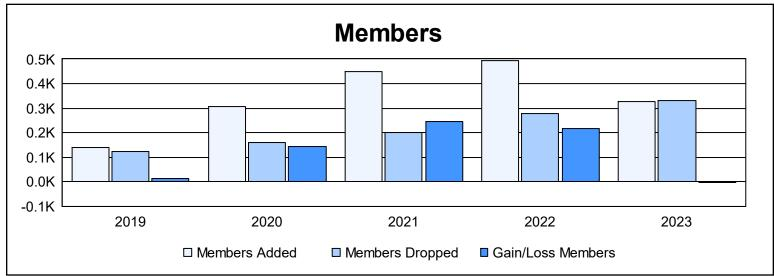
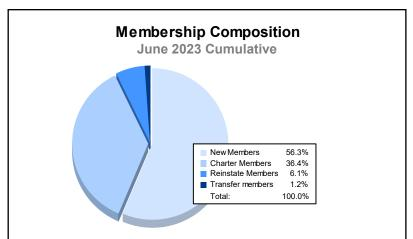
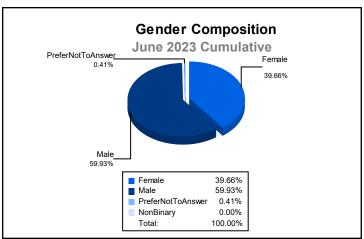
District 418 As of June 2023 Cumulative

Year	New Clubs	Dropped Clubs	Gain/ Loss Clubs	New Members	Charter Members	Reinstate Members	Transfer Members	Total Member Added	Total Members Dropped	Gain/ Loss Members
2018-2019	1	0	1	68	63	3	4	138	125	13
2019-2020	7	0	7	133	166	3	3	305	161	144
2020-2021	10	0	10	145	297	5	0	447	202	245
2021-2022	7	1	6	290	191	12	0	493	278	215
2022-2023	4	1	3	184	119	20	4	327	331	-4
Average	6	0	5	164	167	9	2	342	219	123









MBR0065 Page 2 of 2 5/10/2024 0:28:21PM